

2A,20-40V Schottky Barrier Rectifiers

Features

- Low leakage current
- Schottky barrier diodes
- Low forward voltage drop
- Moisture sensitivity: level 1, per J-STD-020
- Halogen-free according to IEC 61249-2-21 definition
- High temperature soldering guaranteed: 260°C/10 seconds



Applications

For use in low voltage, high frequency inverters, free-wheeling and polarity protection application.

Maximum Ratings & Electrical Characteristics(TA=25°C unless otherwise noted)					
Parameter	Symbol	PS22	PS23	PS24	Unit
Maximum repetitive peak reverse voltage	Vrrm	20	30	40	V
Maximum RMS voltage	V _{RMS}	14	21	28	V
Maximum DC blocking voltage	V _{DC}	20	30	40	V
Maximum average forward rectified current	lf(AV)	2		А	
Peak forward surge current,8.3ms single half sine-wave superimposed on rated load per diode	Ifsm	50		A	
Operating junction temperature range	TJ	-55 to +150		°C	
Storage temperature range	Тѕтс	-55 to +150		°C	

Thermal-Mechanical Specifications (TA=25°C unless otherwise noted)				
Parameter	Symbol	Тур	Unit	
Thermal Resistance, Junction to Ambient	R _{0JA}	60	°C /W	
Thermal Resistance, Junction to Case	Rejc	28	°C /W	
Thermal Resistance, Junction to Lead	R _{θJL}	6	°C /W	



GOOD-ARK Electronics

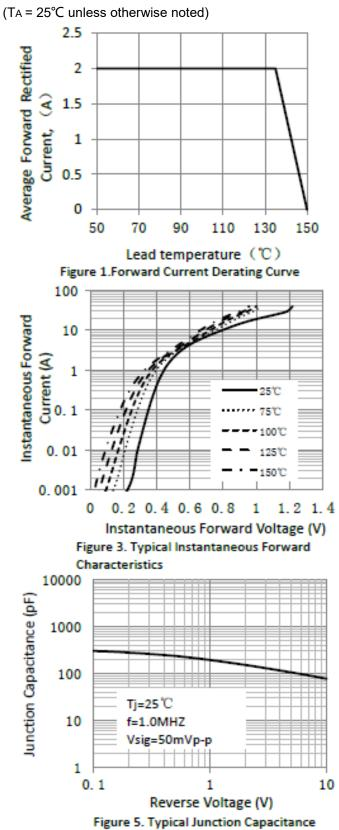
Electrical Specifications(TA=25°C unless otherwise noted)						
Parameter	Symbol	Test Conditions	PS22 PS23 PS24		PS24	Unit
Forward Drop Voltage	VF	I⊧=2A T _A =25℃	0.55			·V
		l⊧=2A T _A =125℃	0.50			
Reverse leakage current @V _R	I _R	TJ =25℃	50			uA
		TJ=125℃	10			mA
Typical junction capacitance	CJ	4.0 V 1 MHZ 115			pF	

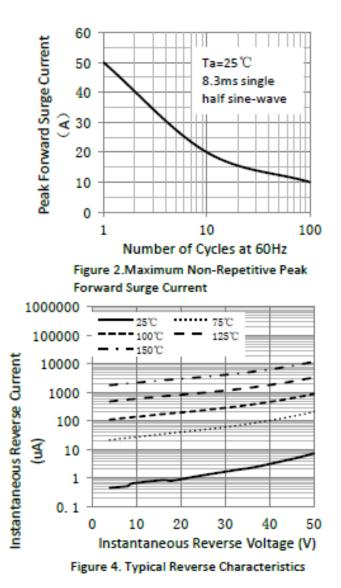
Note:

- 1. The thermal resistance from junction to ambient or lead, mounted on copper pad area of 5.0 x 5.0mm to each terminal.
- 2. The thermal resistance from junction to case, mounted on recommended copper pad to each terminal.



Ratings and Characteristics Curves



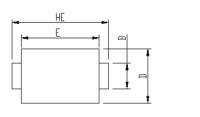


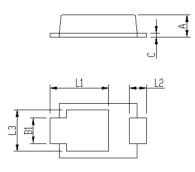


Package Outline Dimensions

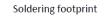
in inches (millimeters)

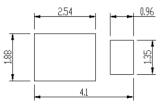
iSGA (SOD-123HS)





Package	iSGA		
Unit:mm	MIN	MAX	
Α	0.75	0.90	
В	0.85	1.05	
B1	0.85	1.05	
С	0.1	0.25	
D	1.9	2.1	
Е	2.9	3.1	
L1	2.0	2.45	
L2	0.4	0.85	
L3	1.3	1.7	
HE	3.5	3.9	





Revision History

Document Version	Date of release	Description of changes
Rev.A	2021.06.01	Released Datasheet
Rev.B	2023.10.17	Modify document format



Disclaimers

These materials are intended as a reference to assist our customers in the selection of the Suzhou Good-Ark product best suited to the customer's application; they do not convey any license under any intellectual property rights, or any other rights, belonging to Suzhou Good-Ark Electronics Co., Ltd.or a third party.

Suzhou Good-Ark Electronics Co., Ltd. assumes no responsibility for any damage, or infringement of any thirdparty's rights, originating in the use of any product data, diagrams, charts, programs, algorithms, or circuit application examples contained in these materials.

All information contained in these materials, including product data, diagrams, charts, programs and algorithms represents information on products at the time of publication of these materials, and are subject to change by Suzhou Good-Ark Electronics Co., Ltd. without notice due to product improvements or other reasons. It is therefore recommended that customers contact Suzhou Good-Ark Electronics Co., Ltd. or an authorized Suzhou Good-Ark Electronics Co., Ltd. for the latest product information before purchasing a product listed herein. The information described here may contain technical inaccuracies or typographical errors. Suzhou Good-Ark Electronics Co., Ltd. assumes no responsibility for any damage, liability, or other loss rising from these inaccuracies or errors. Please also pay attention to information published by Suzhou Good-Ark Electronics Co., Ltd. by various means, including our website home page. (http://www.goodark.com)

When using any or all of the information contained in these materials, including product data, diagrams, charts, programs, and algorithms, Please be sure to evaluate all information as a total system before making a final decision on the applicability of the information and products. Suzhou Good-Ark Electronics Co., Ltd. assumes no responsibility for any damage, liability or other loss resulting from the information contained herein.

The prior written approval of Suzhou Good-Ark Electronics Co., Ltd. is necessary to reprint or reproduce in whole or in part these materials.

Please contact Suzhou Good-Ark Electronics Co., Ltd. or an authorized distributor for further details on these materials or the products contained herein.